

Facebook Hopes You Will Share!

I hope you realize that you are sharing your personal info!





Work Hard To Be Safe!



Someone is trying to "put one over on me"!



Someone is trying to "put one over on me"!

Someone is trying to "put one over on me"!



Being a little older, I am very fortunate to have someone call and check on me everyday. He is from India and is very concerned about my car warranty.



I, also, have someone checking on my computer to see if there are some corrupt files.

And to warn me about withdrawing illegal Social Security Payments!

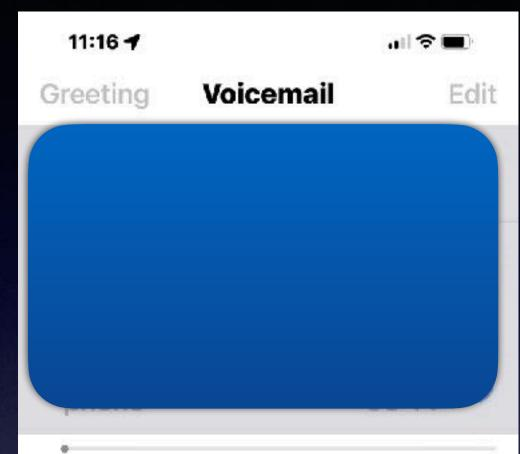




The IRS will never call you! So their new scam is send a fake letter!

Be On Your Guard!

Legal Proceedings Will Begin! Against Me! I may not be reachable. I may be "locked UP"!



-0:25

00

Transcription

0:00

Favorites

"Enforcement action filed on your Social Security number for fraudulent activities so when you get this message kindly call back at the earliest possible on our number before we begin with the legal proceedings... One thank you..."

Contacts

Keypad

Do you let "unknown" calls(ers) go to voicemail?

Definitely, question the grammar and the accent!







Carrying on a conversation is so dangerous!




Be Very Careful What You Do!

It is not that way any longer!

Your identity and personal safety are at risk!

WHO REMEMBERS FEELING SAFE WHILE SLEEPING



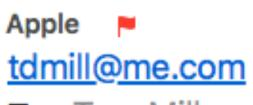




Wolves in Sheep Clothing!

Treat these kinds of "unsolicited" emails as "burglars"!

The closest thing to "home invasions"!



To: Tom Miller



Dear Customertdmill@me.com

□ Inbox - iCloud March 3, 2017 at 6:41 PM



We regret to inform you that we must close your AppleIDtdmill@me.com

Due to a suspicious activity we require additional info. Please <u>Click Here</u> to re-activate your account.

Protecting our commers from potential fraud is a matter that we take security very seriously.

Apple Support

Much of my business is dealing with people who have clicked on something they should not have!

Don't click!

Robbing A Bank Is Not The "Thing" Today!

Stealing your identity! The "gift" that keeps on giving!



Reminder:
Let calls from numbers
you do not know;
go to voice mail.
Listen to voice mail!

Running to the phone!
The first one to answer!



iPhone & iPad Basics



Nov. 9, 2021

Welcome to the





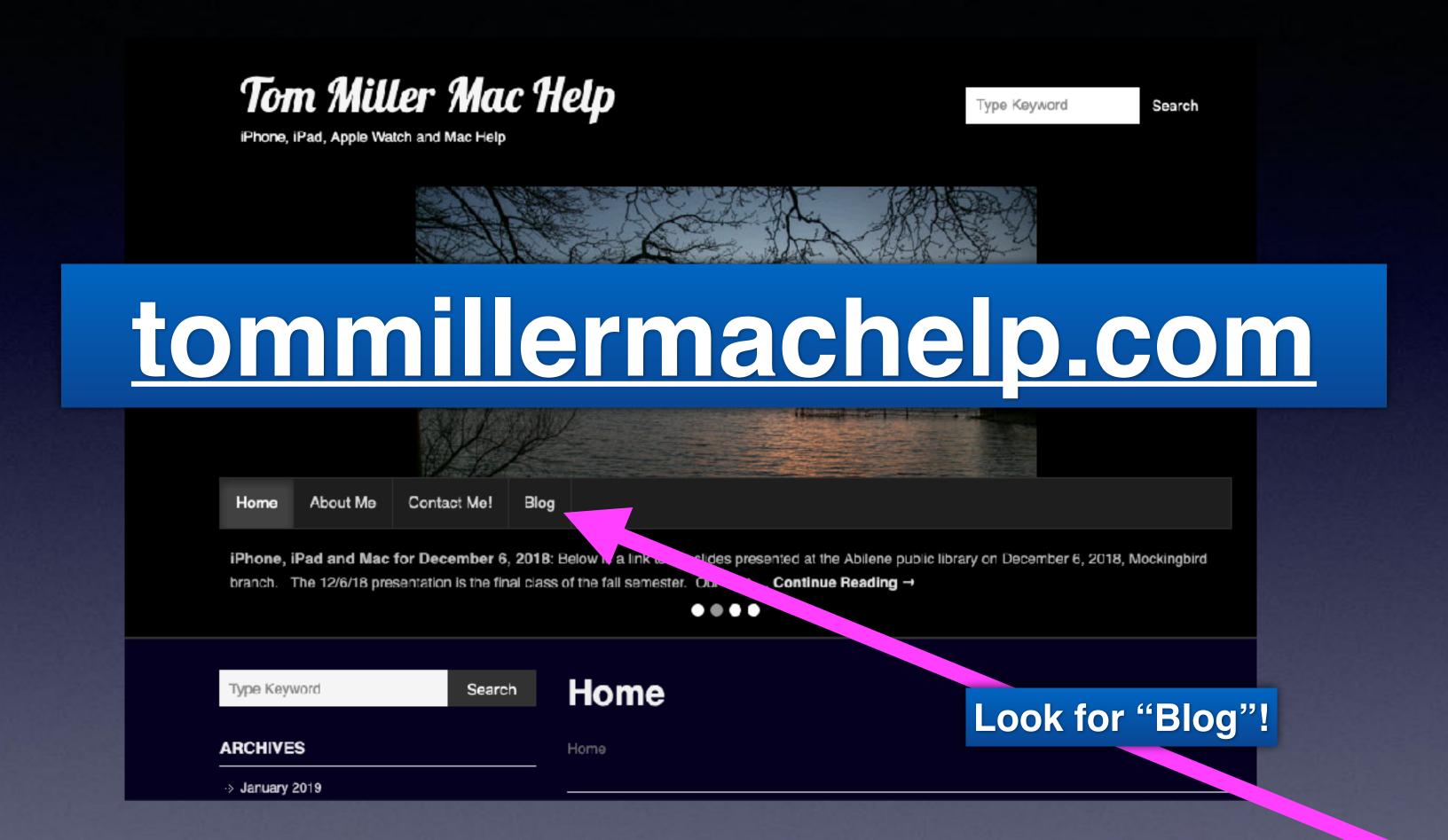
Call, Text, Email Me Don't Hesitate!!!!!!



My web site is on the top of my business card. Use the web address to see the slides that I present today!

*Call me anytime as long as you do not begin the conversation with, "I know this may be a dumb question..."

My Slides Are Available. Go to tommillermachelp.com and click on "Blog".



This is a learning class...somethings may be new to you. Learning (a foreign language) is not easy.

Message to Tom:

"I Wish He Would (Just) Tell Me How To Use My iPhone!"



Apple has made at 300 changes or additions to iOS 15.



What Is This?



Lest we forget what we are holding in our hands...

iPhones Have 100,000 Times More Processing Power Than Apollo 11 Computer



OUnder a minute read
Jul 17th, 2019 8:21 AM EDT I Link



<u>iPhones</u> have over 100,000 times more processing power than the Apollo 11 computer; with 4GB of RAM they have over a million times more memory, and with 512GB of storage they have over seven million times more storage.

Mistakes iPhone & iPad Users Make!

- 1. Answering a "robo" call rather than letting "unknown" calls going to voicemail.
- 2. Opening email and messages from friends or unknown sender and clicking on links.
 - 3. Sharing things you find interesting on Facebook (or anyplace else).
- 4. Failure to clean your iPhone. Not just the exterior but the charging port and the speakers (camera and flashlight).
 - 5. The debate over the "App Switcher". Close all open apps.
 - 6. Too many apps refreshing in the background.
 - 7. Offload or delete unused apps.
 - 8. Forgetting to delete unused subscriptions.
 - 9. Failure to clear "history and website data".

Disclaimer(s)!

- 1. I can be wrong and am many times.
 - 2. I don't have all the answers.
- 3. Like you, I struggle with learning new stuff.
- 4. Yet, I love the challenge of learning new things.
- 5. I am eager to see what's new in the newest IOS.
 - 6. Wow! Can I be blindsided!

You can use Google to search any question!

"Hey, Siri, Turn On The Flashlight" "Hey, Siri, Turn Up The Volume"

"Hey, Siri, Make a Note"

Find and Open an App.

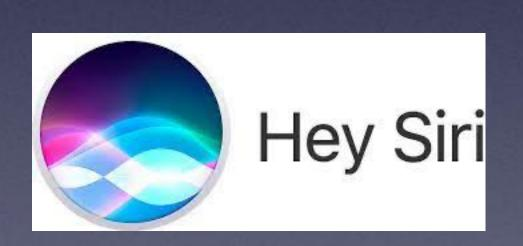
Post a message to Facebook or Twitter.

She can do math.

She can do conversions.

Find and Open a setting in the Settings app...

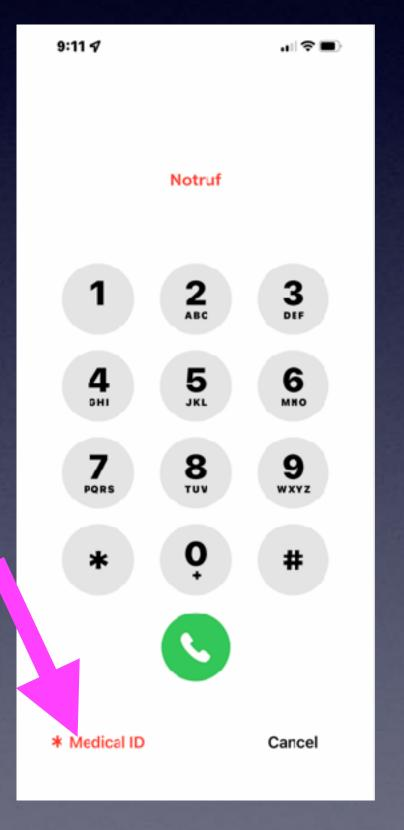
Don't forget
"Hey Siri"

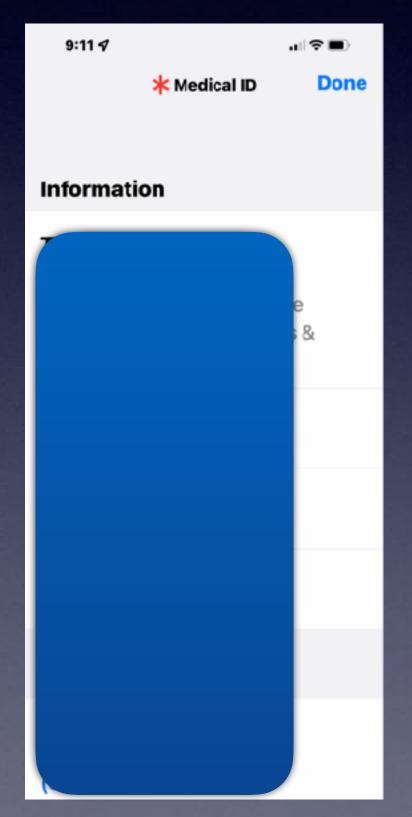


The Health App May Save Your Life!









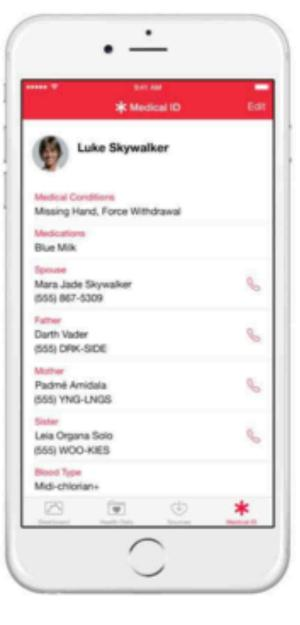
Emergency
services
are trained
to get into
your iPhone
even when it
is locked!

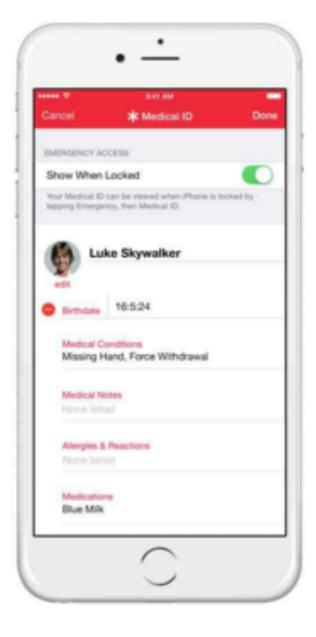
Set Up Your Medical 8:34 √ • • • • • • •

Setting up the Medical ID in the Health app on your iPhone

Medical ID helps first responders access your critical medical information from the Lock screen, without needing your passcode. They can see information like allergies and medical conditions as well as who to contact in case of an emergency.







How to set up your Medical ID

Open the Health app and tap the Summary tab.

Tap your profile picture in the upper-right corner.

Under Medical Details, tap Medical ID.

Tap Edit in the upper-right corner.


To make your Medical ID available from the Lock screen on your iPhone, turn on Show When Locked. In an emergency, this gives information to people who want to help.

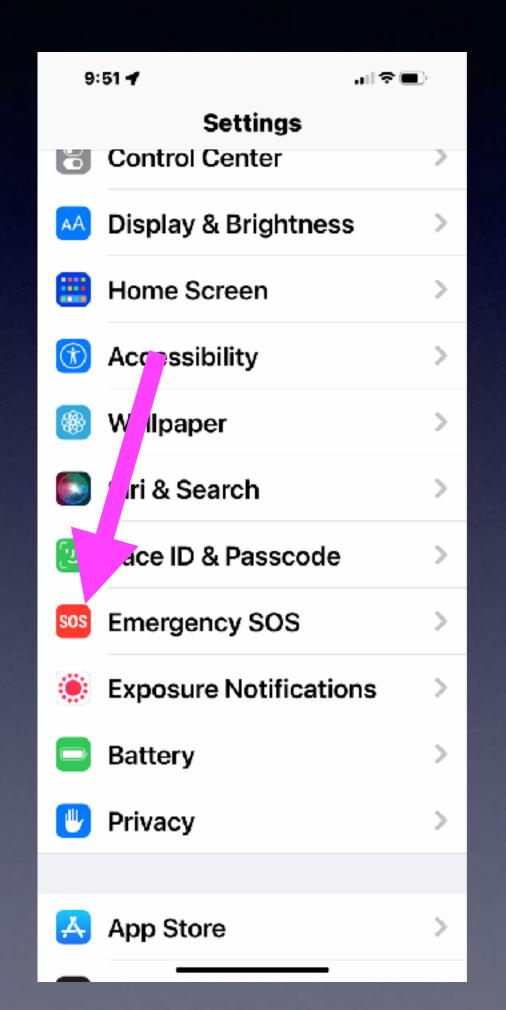
Enter health information like your date of birth, allergies, and blood type.

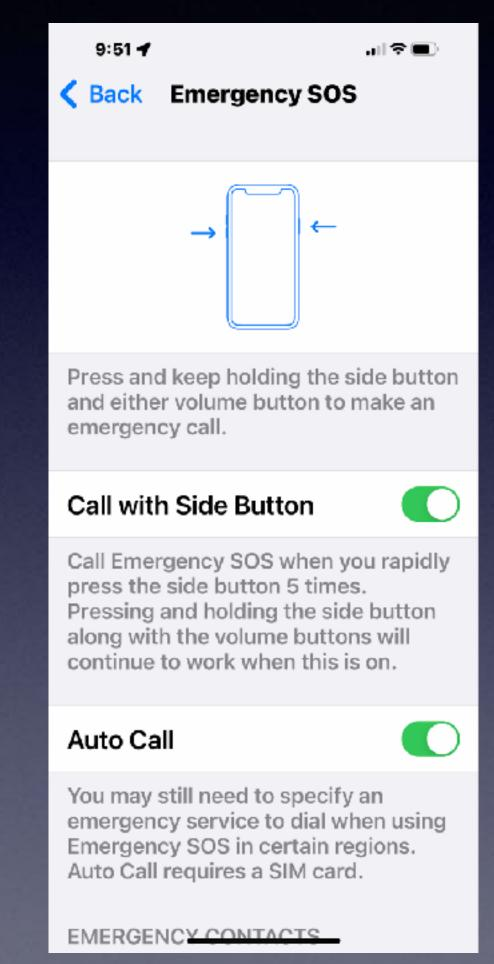
Tap Done.

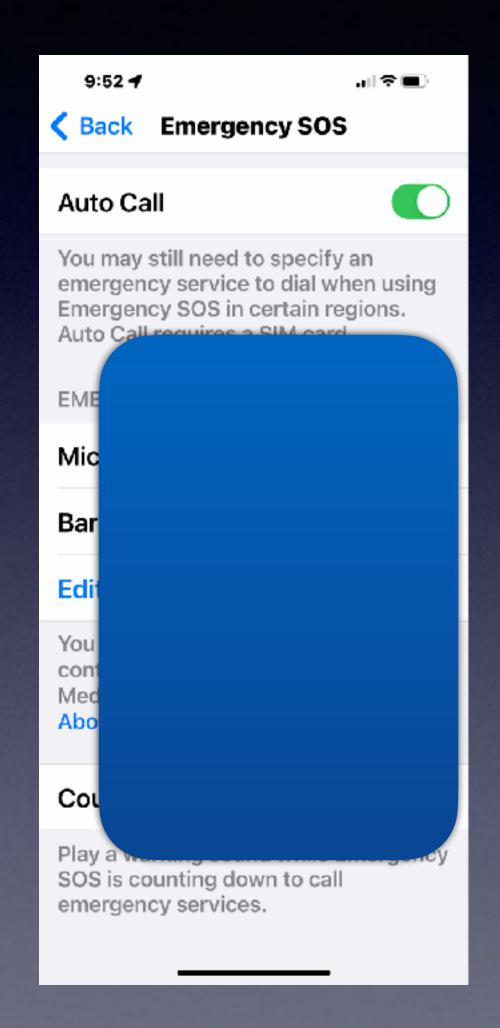
SOS For Your Own Safety











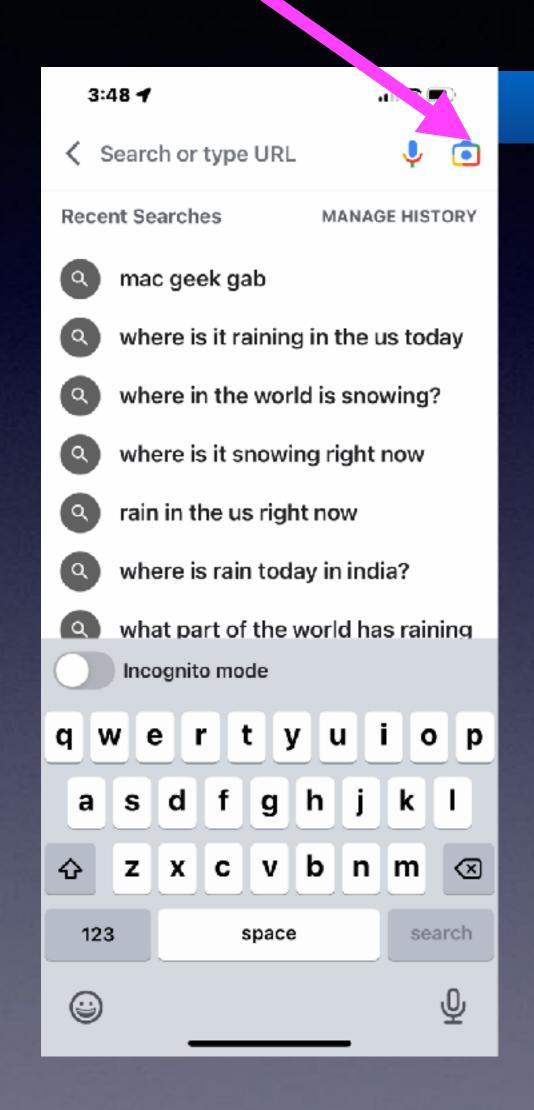
Charge All The Time Charge Any Time!

It is too dangerous to have a dead battery!
You can't overcharge a lithium ion battery. New iPhones have them.





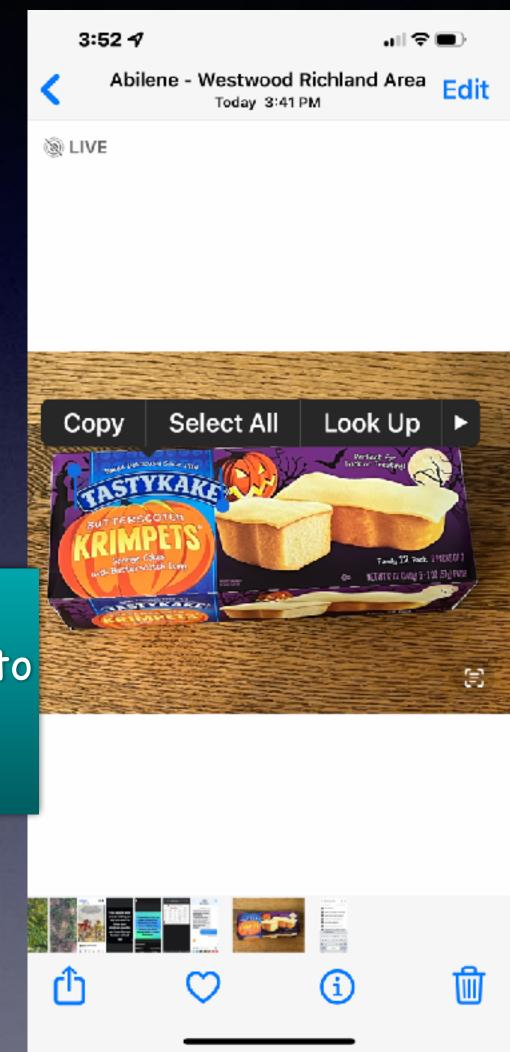
Live Text/Animals



Similar to Google Lens

Live Text With iOS 15

Long press on any text in your photo library. You can copy, paste, look up, etc.



At Times I Don't Like Owning An iPhone!



How tempted are you to pick up your iPhone while driving?

What don't you like about the iPhone?

I don't like getting robo calls.

I don't like getting junk emails.

I don't like seeing the trash that is now available.

Especially when children are allowed to "play" with one.

I don't like the expense of purchasing one.

I don't like the cost of owning one. (monthly charges)

I don't like the difficulty some have using one.

I don't like it being a link to dangerous web sites.

I don't like how easy it is for people to be duped.


I don't like the preoccupation with it.

I don't like the influence social media has over us.

Someone is always trying to sell me something.

Too many people are talking and texting while driving.


We Laugh But Sad!

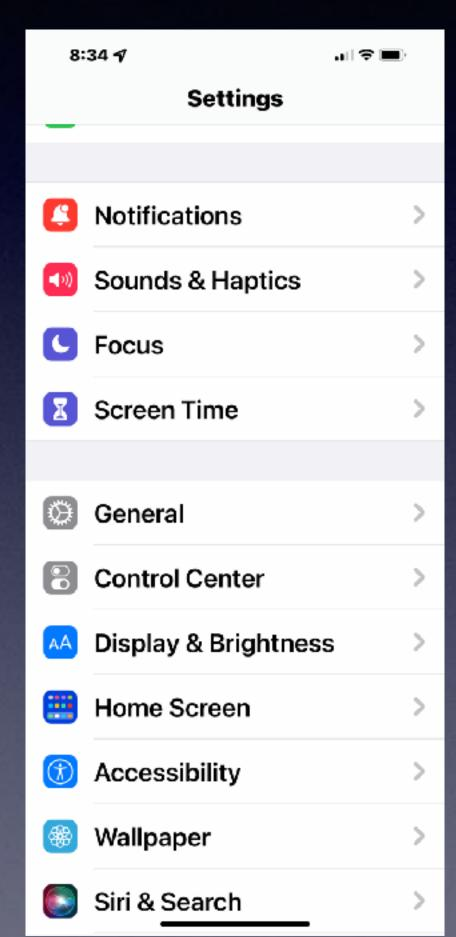


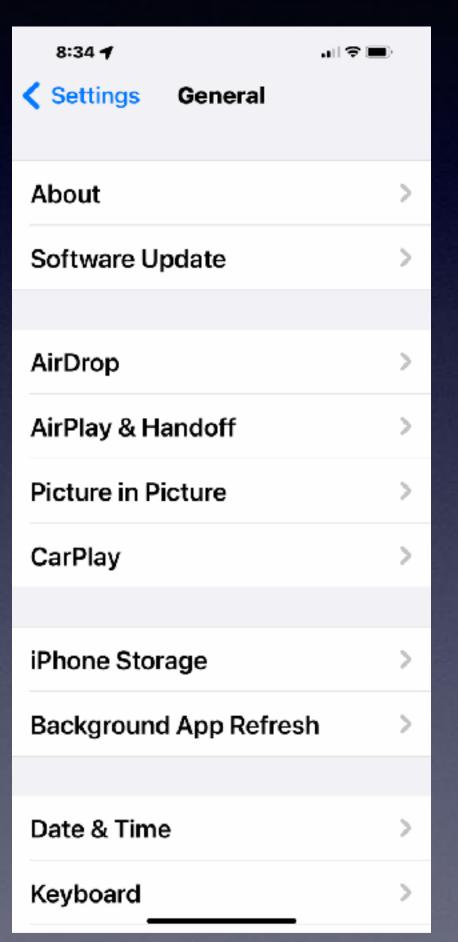
Adults are obsessed!
Kids are neglected!

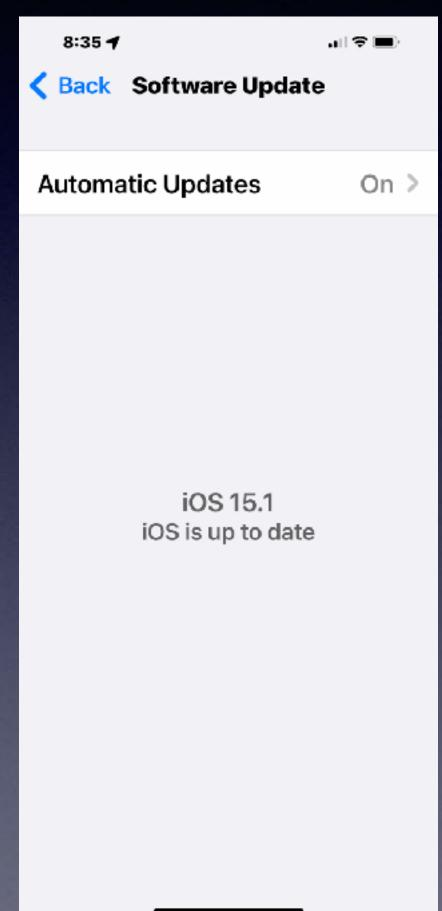


Make Sure Your iPhone & iPad Are Up To Date!









Why?


*Apple is trying to make the best product possible.

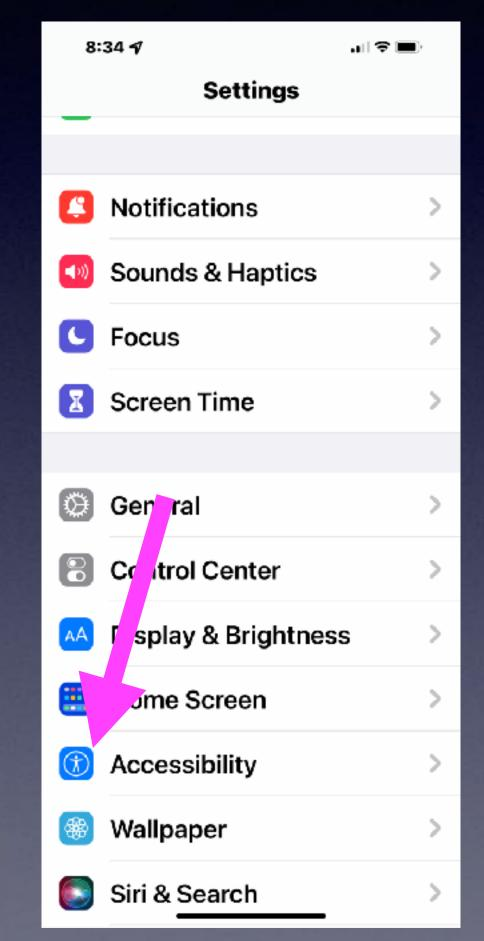
*Apple is trying to fix anything that might not be perfect.

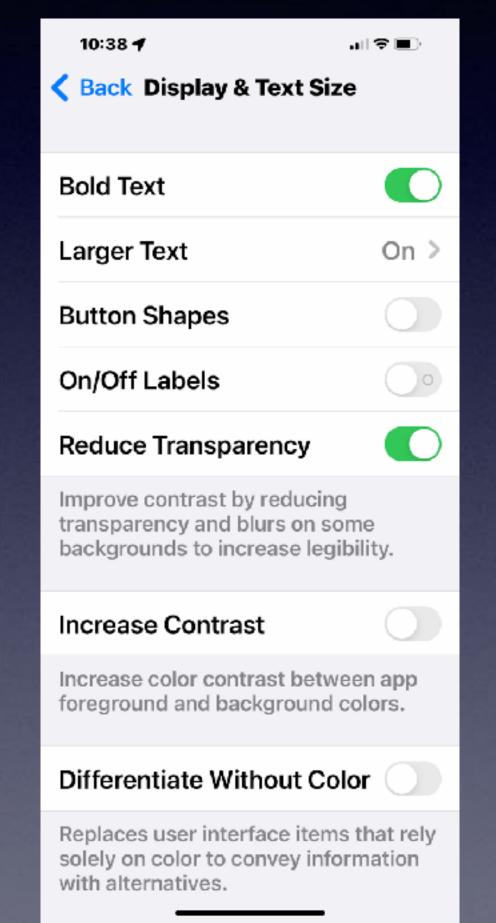
*Apple is coming out with new features.

*Apple is developing new security to protect iPhone users.

Make Life Easy(ier)!






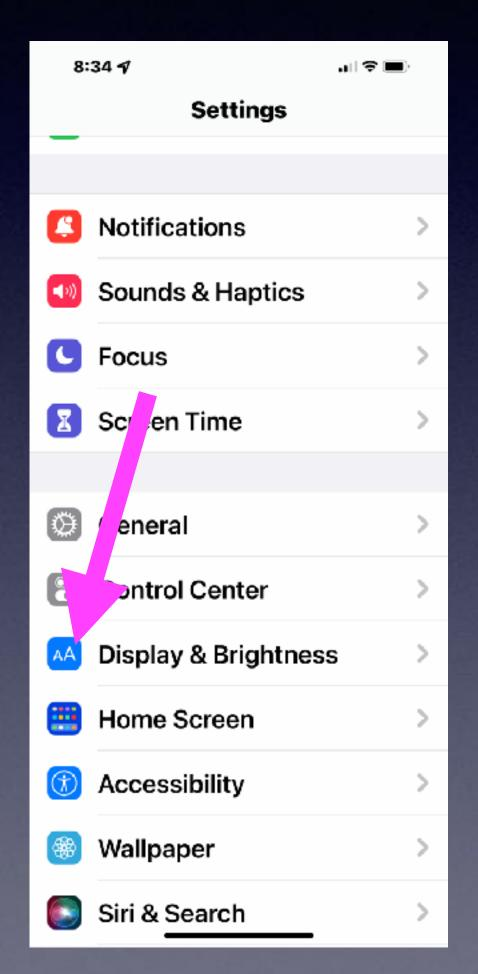


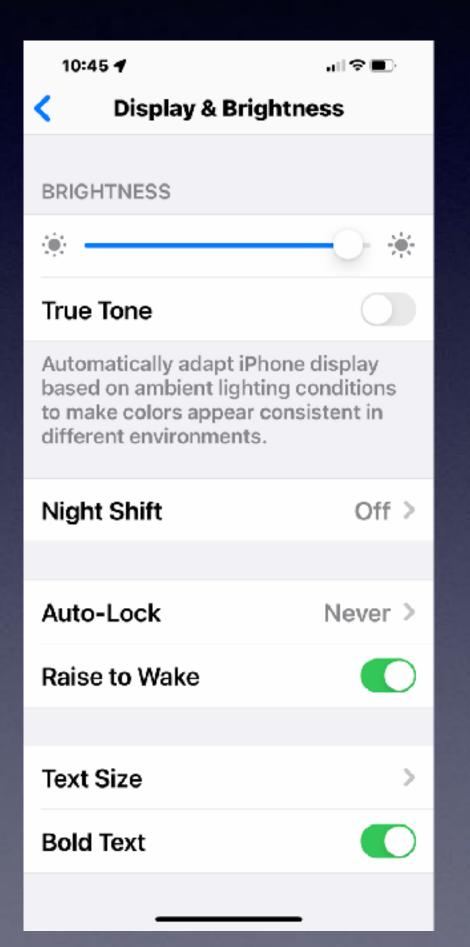
Make display brighter.
Make Text Larger.
Make Text bolder.
Increase contrast.

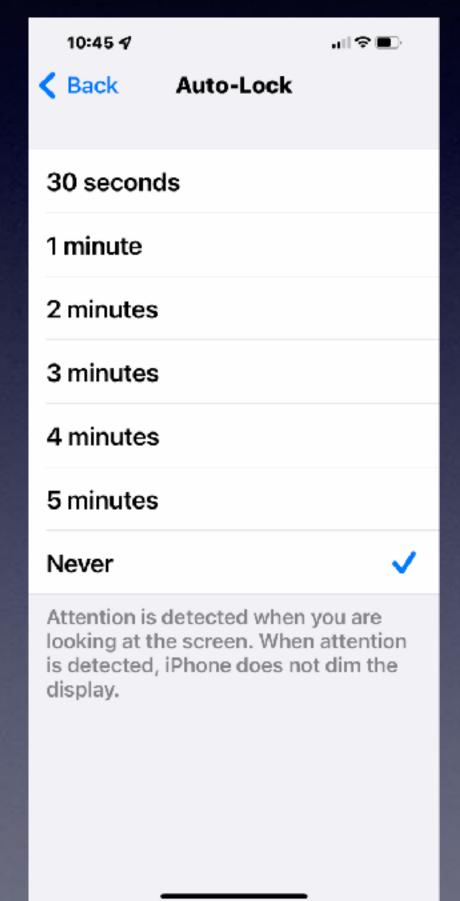
Display and Brightness / Auto-lock!


My display goes black!





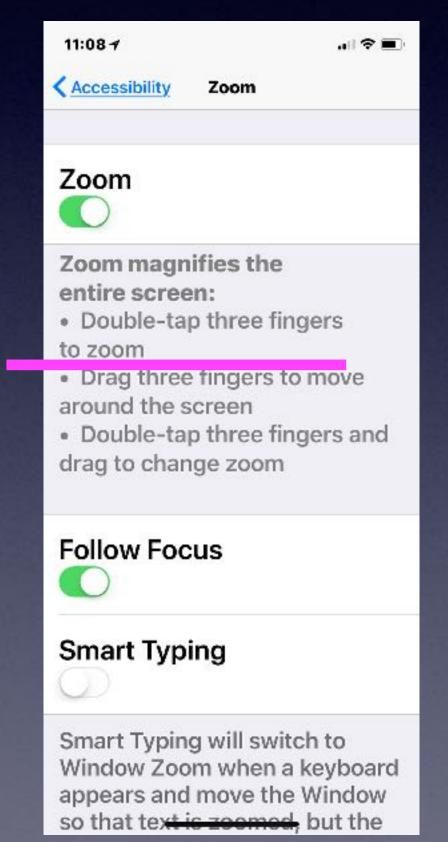


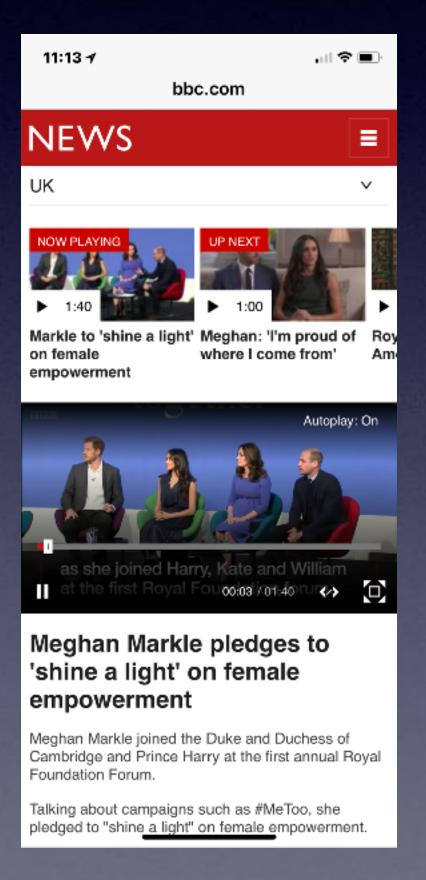


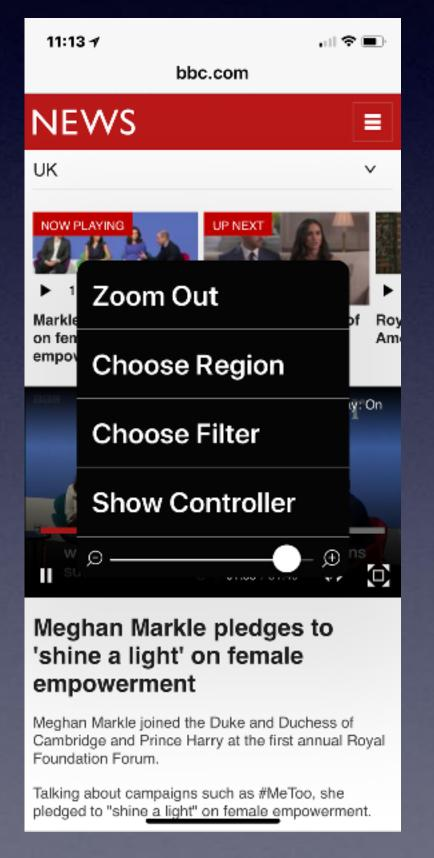


Zoom Display When You Need To See Things Large.

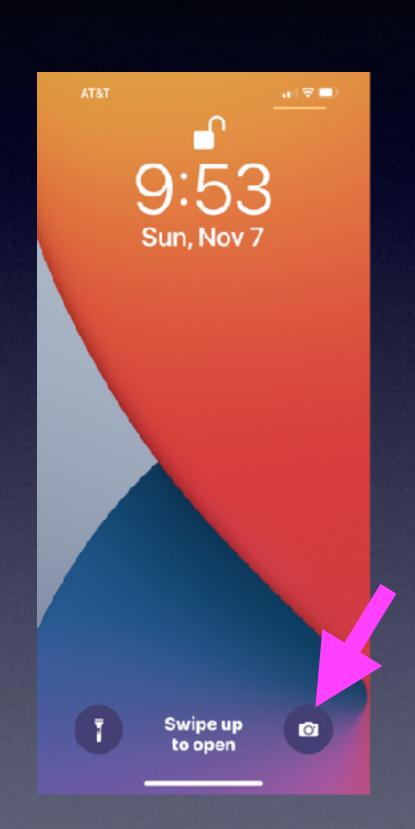





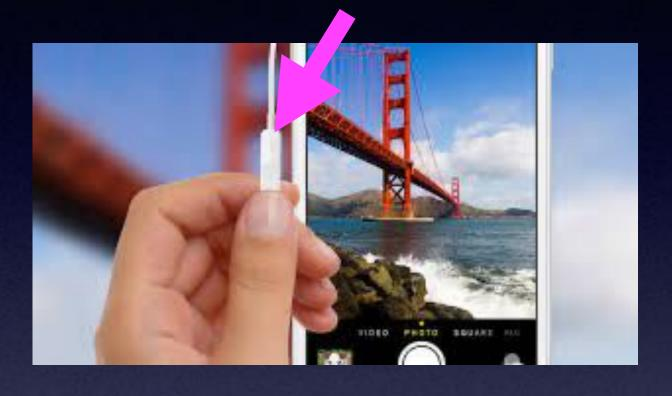





Ways To Take A Picture!











*From the lock screen.

*From the camera app.

*From the EarPods.

*From the volume up and power button.

*From the Apple Watch.

Be Safe: Use The Flashlight!

Flick up from the dock!

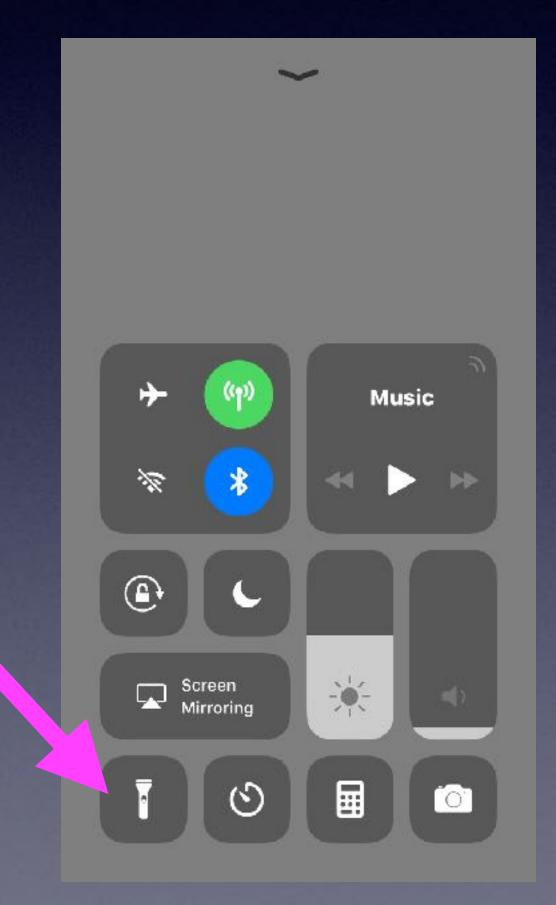
See the Flashlight in the Control Center!

Or swipe from top right to middle center.

See the Flashlight in the Control Center!




Remember:
Newer iPhones have
a adjustable feature!
Dimming is available!

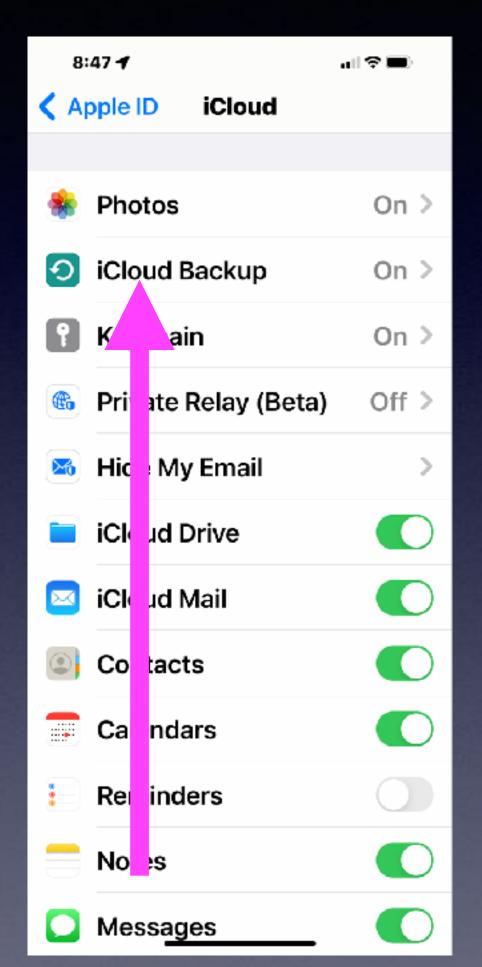


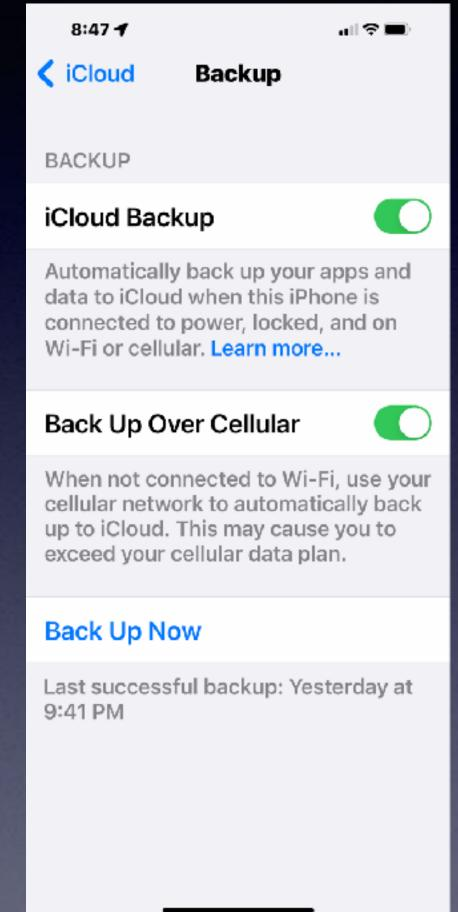


Make Sure You Have iCloud Backup Turned On!









Loosing my
iPhone or
iPad is
horrible!

Loosing what is on my iPad or iPhone is much worse!

Photograph Everything

Make an "Personal or Important" folder!

*Driver's license.

*License plates.

*Credit cards.

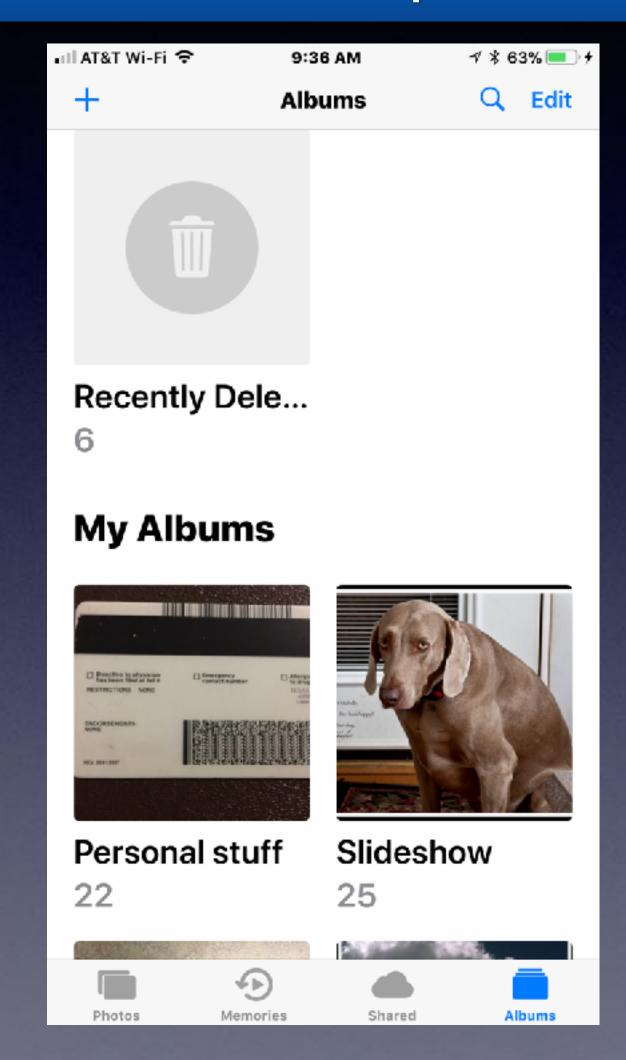
*Social Security Card.


*Insurance cards.

*Medicare card.

*Pets.

*Contents of house.





Make Sure At Least One Other Person Knows Your Apple ID & Password and Knows Your iPhone Passcode!

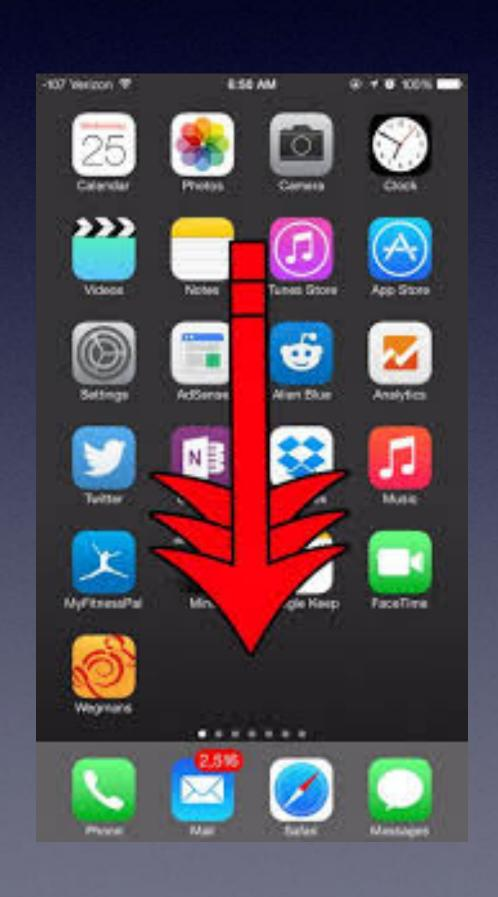
Apple will not help someone recover your passcode!

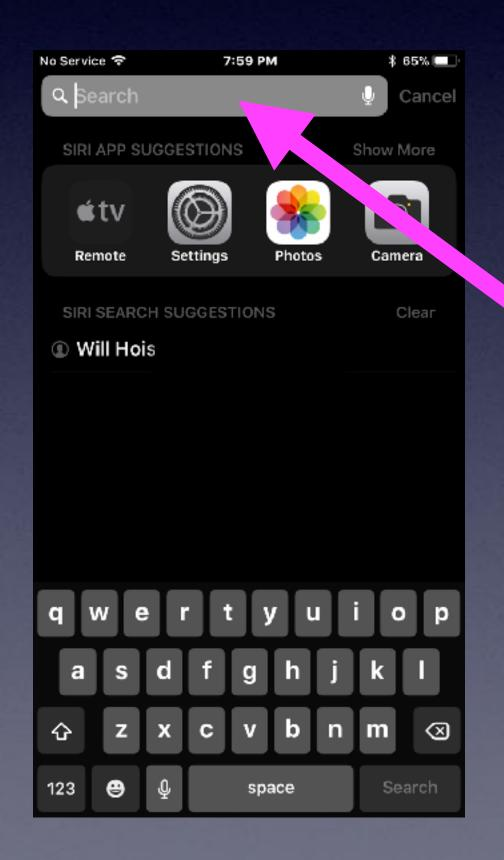


What if something happens to me...?

Find Anything On Your iPhone!

Put your index finger on the middle of any Home Screen and pull down!

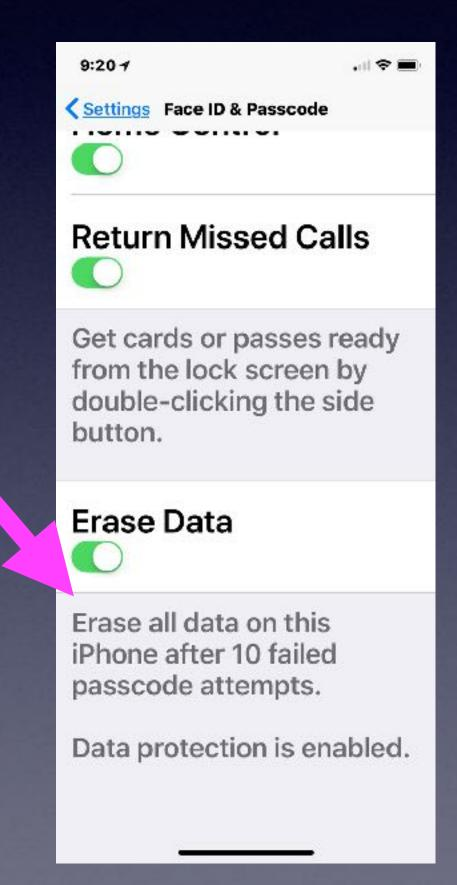




Some Apps may be hidden inside a folder!

There's More On Your iPhone Than What You Think!

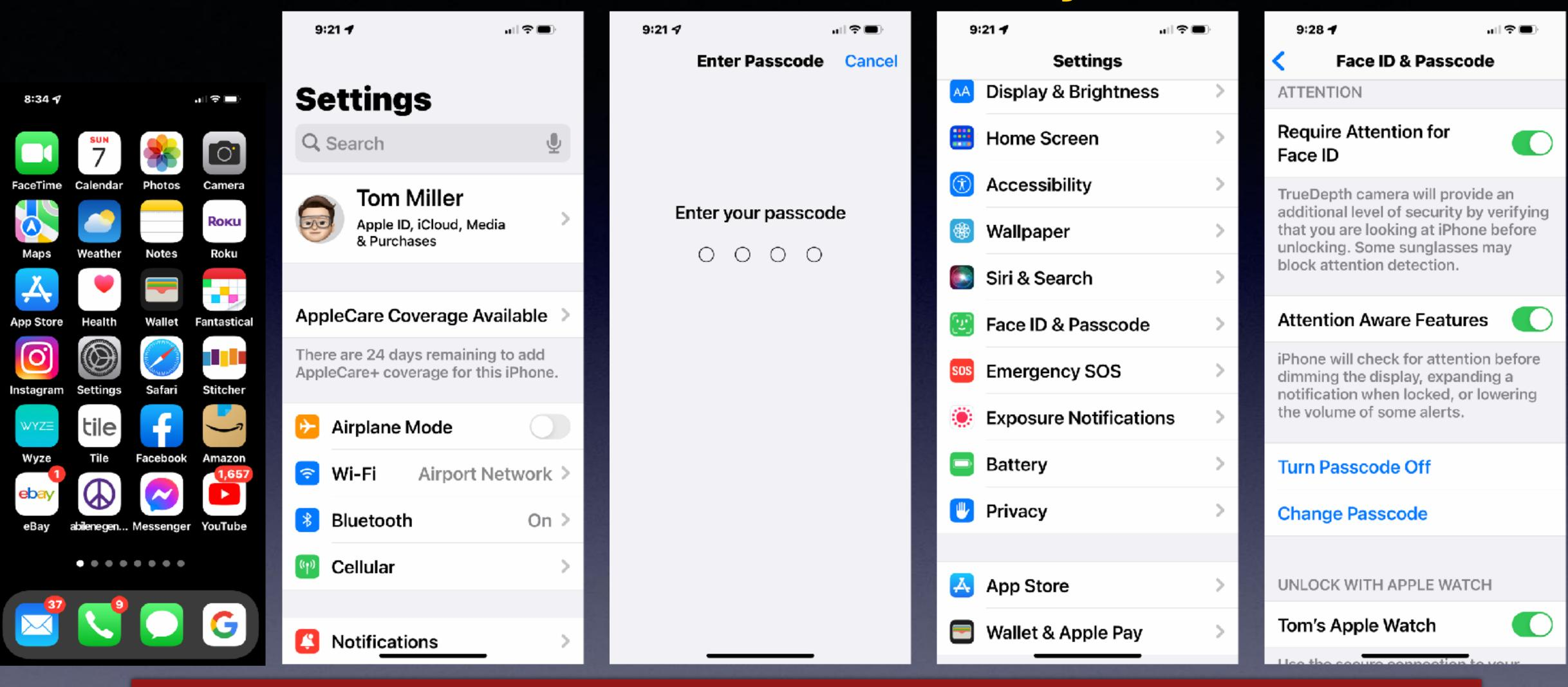
As A Safety Precaution...!



Apple knows
that you
have
very important
info on
your iPhone/iPad
whether you
realize it or not!

Photos
Text messages
Phone numbers
Emails
Locations & addresses
Children & their info
Social data (Facebook)
Banking and notifications

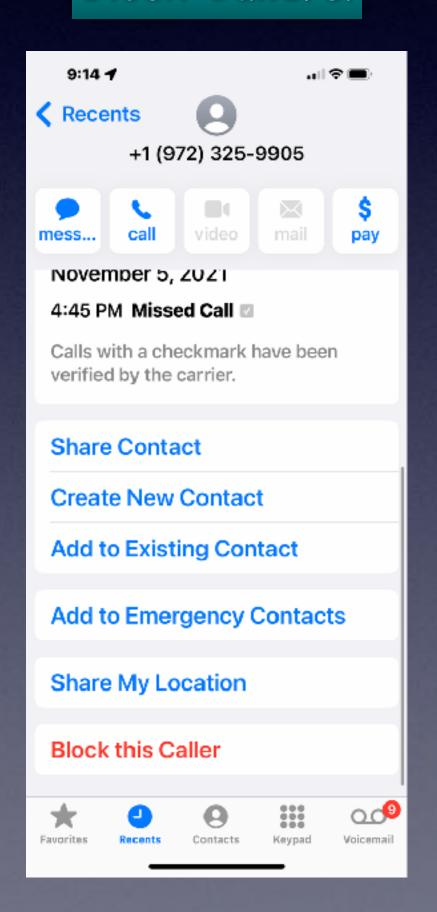
I Don't Like To Unlock My iPhone!



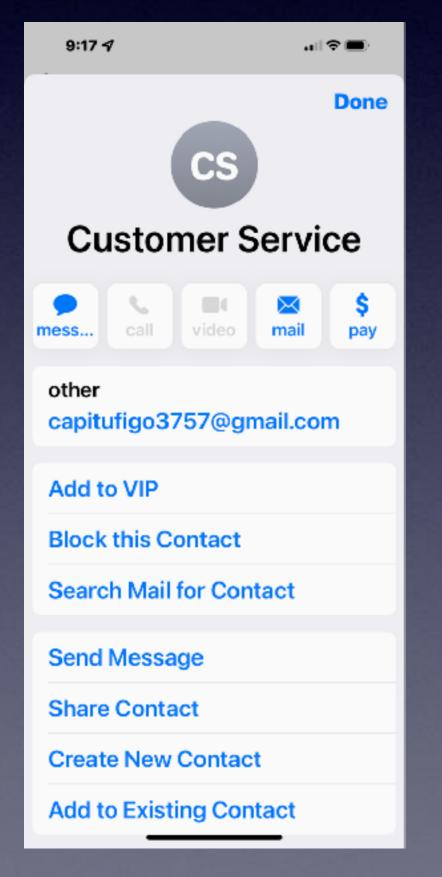
Refer back to how much info is on your iPhone!

Block Phone #s, Block Emails, & Block Text Messages!

Block Callers!



Block "Emailers"!



Block "Texters"!

